

Both Graduate & Undergraduate
Certificate of Eligibility with Advanced Standing

The goal of this report is to share the available state data on novice teachers that this Educator Preparation Provider (EPP) recommended for certification. To create the report, the New Jersey Department of Education (NJDOE) has synthesized data from multiple sources. A list of these sources is available at the end of this report. Unless otherwise indicated, the data used in this report represents a one year cohort of teachers who earned a Certificate of Eligibility with Advanced Standing (CEAS) in the 2015-2016 school year who may have been employed in the 2017-2018 school year in a New Jersey public school. For additional details see further explanation in the glossary on the last page.

This report provides information in the following key areas:



Provider Profile

Information that applies to all teacher preparation programs at the institution such as mission and location.



Completer Demographics

Demographic information for candidates who completed a program at this institution and earned teacher certification in New Jersey.



Certification Assessments

Data about program completer performance on required licensure assessments.



Full Time Employment Outcomes

Data about program completers from this institution working in New Jersey public schools.



Evaluation Results

Evaluation data for certified program completers from the 2015-16 school year employed in the 2016-17 school year.



Glossary





Both Graduate & Undergraduate
Certificate of Eligibility with Advanced Standing

2018



Provider Profile

Information that applies to all teacher preparation programs at the institution such as mission and location.

Mission¹:

The Ramapo College of New Jersey Educator Preparation Program (Teacher Education) is committed to the preparation of educators who are highly competent in their academic disciplines and highly effective in their instructional and/or administrative skills. Our program, aligned with the New Jersey Professional Standards for Teachers, prepares candidates at the undergraduate, post-baccalaureate, and graduate levels to be educators who model reflective, innovative teaching behaviors while demonstrating dedication to and enthusiasm for life-long learning. The Educator Preparation Program at Ramapo College seeks to ensure that candidates are prepared to communicate effectively, establish productive relationships, and respond to the needs of individual learners. The program emphasizes the development of well-rounded and well-prepared educators who understand the profound impact of education in a democratic society, who strive to engage with all learners in a fair, compassionate, and productive manner, and who respect the dignity and diversity of all people.



Both Graduate & Undergraduate Certificate of Eligibility with Advanced Standing



Provider Profile

Information that applies to all teacher preparation programs at the institution such as mission and location.



Website: https://www.ramapo.edu/

This Provider has 52 Partnerships² with NJ Schools or Districts and is accredited³ through the Council for the Accreditation of Educator Preparation.

Financial Aid⁴ Options:

- AmeriCorps
- Federal Direct Loans
- Federal PELL Grants
- Federal Perkins
- Federal Work Study
- Law Enforcement Memorial Scholarship
- NJ Class Loans
- NJ Educational Opportunity Fund
- NJ Governors Industry
- NJ Governors Urban Scholarship
- **NJ STARS**
- NJ Survivor Tuition Benefits
- NJ Tuition Aid Grant (TAG)
- NJ WTC
- **Teach Grant**
- Title IV Financial Aid
- Other
- Data Not Provided

² A partnership is a formal or informal agreement with a school or district where candidates can complete program requirements. Partnerships are provided by institution.

³ Teacher preparation programs are accredited at least every 7 years.

⁴ More information about financial aid options is available in the glossary at the end of this report.



Both Graduate & Undergraduate
Certificate of Eligibility with Advanced Standing



Completer Demographics

Demographic information for candidates who completed a program at this institution and earned teacher certification in New Jersey.

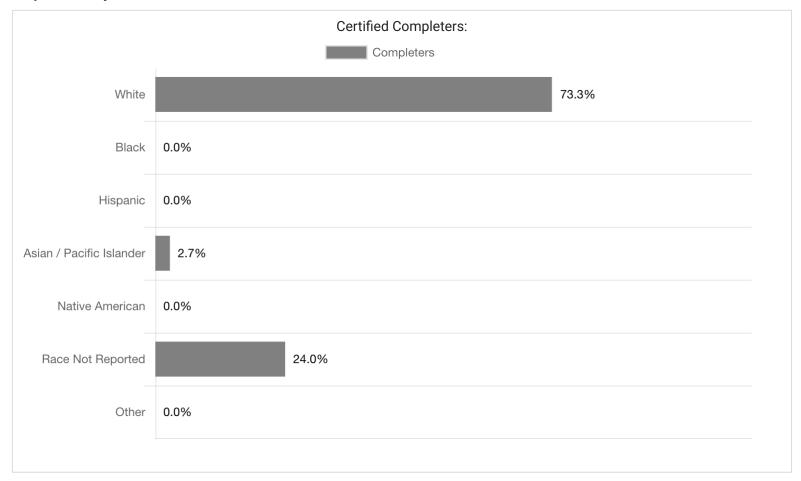




Completers by Gender:

Female 73.3% Male 26.7%

Populations by Race:





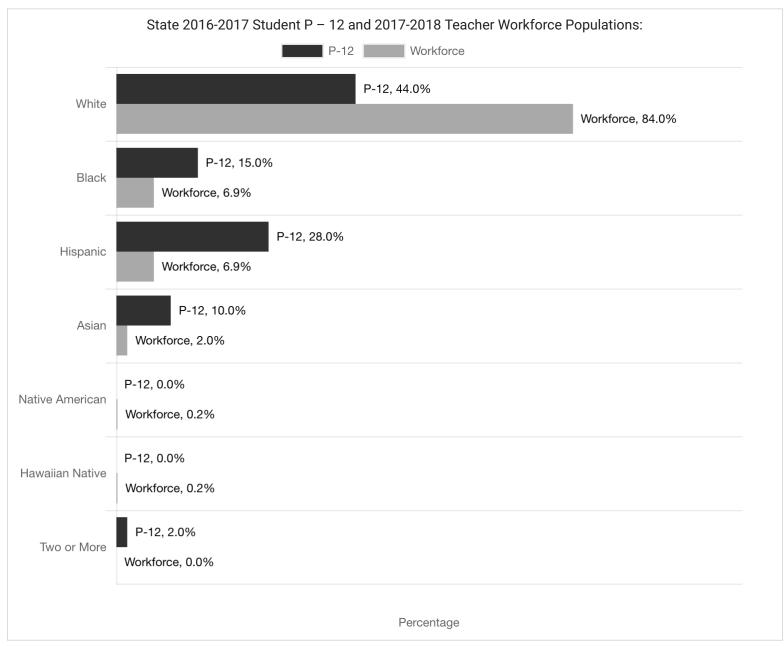
Both Graduate & Undergraduate
Certificate of Eligibility with Advanced Standing



Completer Demographics

Demographic information for candidates who completed a program at this institution and earned teacher certification in New Jersey.

Populations by Race:



2018

Ramapo College of New Jersey

Both Graduate & Undergraduate
Certificate of Eligibility with Advanced Standing



Certification Assessments

Data about program completer performance on required licensure assessments.

Content Assessment

Praxis II⁵ Results: Average Scaled Score

| Praxis II Test | EPP Average Scaled Score | Test Cut Score | State Average Scaled Score |
|--|--------------------------|----------------|----------------------------|
| Art: Content Knowledge | * | 158 | 169 |
| Biology: Content Knowledge | * | 152 | 168 |
| Business Education | * | 154 | * |
| Chemistry: Content Knowledge | * | 152 | 170 |
| Elementary Education: Multiple Subjects Mathematics (expired) | 170 | 164 | 170 |
| Elementary Education: Multiple Subjects Mathematics Subtest | 176 | 157 | 175 |
| Elementary Education: Multiple Subjects Reading and Language Arts Subtest | 171 | 157 | 170 |
| Elementary Education: Multiple Subjects Reading Language Arts Subtest (expired) | 178 | 165 | 175 |
| Elementary Education: Multiple Subjects Science (expired) | 173 | 159 | 166 |
| Elementary Education: Multiple Subjects Science Subtest | 171 | 159 | 170 |
| Elementary Education: Multiple Subjects Social Studies (expired) | 170 | 155 | 163 |
| Elementary Education: Multiple Subjects Social Studies Subtest | 167 | 155 | 167 |
| English Language Arts: Content Knowledge | * | 167 | 177 |
| English Language, Literature, and Composition: Content Knowledge | * | 162 | * |
| General Science: Content Knowledge | * | 152 | 169 |
| Mathematics: Content Knowledge | * | 160 | 169 |
| Social Studies: Content Knowledge | * | 157 | 166 |



2018

Both Graduate & Undergraduate
Certificate of Eligibility with Advanced Standing



Certification Assessments

Data about program completer performance on required licensure assessments.

Basic Skills Assessment

Praxis Core Results:

This data is not yet available but may be included in future iterations.

Performance Assessments

Educative Teacher Performance Assessment (edTPA⁶) Timeline:

| School Year | Requirement and Scoring |
|-------------|--|
| | All CEAS candidates complete the assessment for certification but do not need to meet a specific cut score. |
| 2017-2018 | All CE holders complete the assessment but do not need to meet a specific cut score if the assessment is taken during this school year |
| | All CEAS candidates complete the assessment for certification but do not need to meet a specific cut score |
| 2018-2019 | All CE holders complete the assessment but do not need to meet a specific cut score if the assessment is taken during this school year |
| 0010 0000 | Cut score set at one standard error of measurement below the national recommendation |
| 2019-2020 | Note: 13-rubric handbooks (cut score of 32), 15-rubric handbooks (cut score of 37), 18-rubric handbooks (cut score of 44) |
| 2020-2021 | Cut score determined by New Jersey standard setting process |



Both Graduate & Undergraduate Certificate of Eligibility with Advanced Standing



Full Time Employment Outcomes

Data about program completers from this institution working in New Jersey public schools.

2015-2016 Persistence⁷ Trend:



Of the **75 Certified Completers** from the 2015-2016 SY

School Level:

29 (72.5%) of those employed completers maintained employment during the 2017-2018 SY with a median salary of \$51,200

District Level:

30 (75.0%) of those employed completers maintained employment during the 2017-2018 SY with a median salary of \$51,200



were employed as of the 2016-2017 SY

State Level:

34 (85.0%) of those employed completers maintained employment during the 2017-2018 SY with a median salary of \$51,200

2014-2015 Persistence⁷ Trend:



Of the **74 Certified Completers** from the 2014-2015 SY

School Level:

20 (60.6%) of those employed completers maintained employment during the 2016-2017 SY with a median salary of \$52,205

District Level:

22 (66.7%) of those employed completers maintained employment during the 2016-2017 SY with a median salary of \$51,550



were employed as of the 2015-2016 SY

State Level:

31 (93.9%) of those employed completers maintained employment during the 2016-2017 SY with a median salary of \$51,550

⁷ Candidates who continued with their employment at the school, district, or state level from one year to the next.

^{*} Note: The NJDOE collects demographic and salary data through NJSMART and TCIS. Salary data is suppressed if the average salary of Full Time Employed Teachers (FTE) in a region is less than \$30,000 and the count of FTE Teachers is greater than 0. If the count of FTE Teachers is 0, then N/A will appear in the cell. For more information see the glossary.



Both Graduate & Undergraduate
Certificate of Eligibility with Advanced Standing

2018



Full Time Employment Outcomes

Data about program completers from this institution working in New Jersey public schools.

Employment by Certification Count:

| Category | Count of Certified Individuals | Employed as of October 15, 2017 | Percent Employed as Teachers |
|--------------------------|--------------------------------|---------------------------------|------------------------------|
| One Endorsement | 71 | 39 | 54.9% |
| Two or More Endorsements | 4 | 2 | 50.0% |

Employment by Certification Area:

| Category | Count of Certified Individuals | Employed as of October 15, 2017 | Percent Employed as Teachers |
|---|--------------------------------|---------------------------------|------------------------------|
| All Programs | 75 | 41 | 54.7% |
| Elementary School | 36 | 17 | 47.2% |
| Teacher of Biological Science | 3 | 1 | 33.3% |
| Teacher of Chemistry | 1 | 1 | 100.0% |
| Teacher of Comprehensive Business | 4 | 4 | 100.0% |
| Teacher of Dance, Art, Music, or Theater | 2 | 1 | 50.0% |
| Teacher of English | 4 | 3 | 75.0% |
| Teacher of Mathematics | 7 | 4 | 57.1% |
| Teacher of Social Studies | 10 | 4 | 40.0% |
| Teacher of Students with Disabilities | 8 | 6 | 75.0% |



2018

Both Graduate & Undergraduate
Certificate of Eligibility with Advanced Standing



Full Time Employment Outcomes

Data about program completers from this institution working in New Jersey public schools.

Compensation by Region:

| Category | Number of Teachers | Median Salary (all teachers) | Median Salary (employed program completers) |
|------------------|--------------------|------------------------------|---|
| Central Region | 7 | \$52,000 | \$NA |
| Northern Region | 30 | \$53,385 | \$54,711 |
| Undefined Region | 4 | \$43,250 | \$43,250 |

Employment by School Classification:

| Category | Employed as of October 15, 2017 | Percent Employed as Teachers | Percentage Employed Statewide |
|----------------|---------------------------------|------------------------------|-------------------------------|
| Focus | 0 | 0.0% | 7.2% |
| Not Classified | 39 | 92.9% | 88.2% |
| Priority | 0 | 0.0% | 1.8% |
| Reward | 3 | 7.1% | 2.8% |



Both Graduate & Undergraduate
Certificate of Eligibility with Advanced Standing

2018



Full Time Employment Outcomes

Data about program completers from this institution working in New Jersey public schools.

Employment by School Category:

| Category | Employed as of October 15, 2017 | Percent Employed as Teachers | Percentage Employed Statewide |
|------------|---------------------------------|------------------------------|-------------------------------|
| Charter | 4 | 9.5% | 7.0% |
| District | 34 | 81.0% | 89.9% |
| Vocational | 4 | 9.5% | 2.2% |

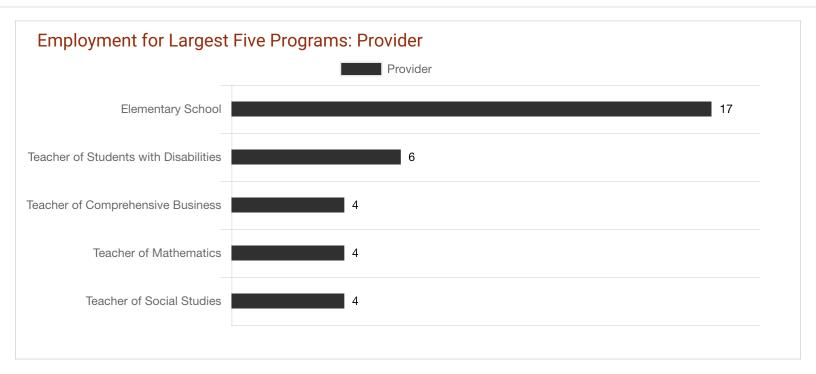


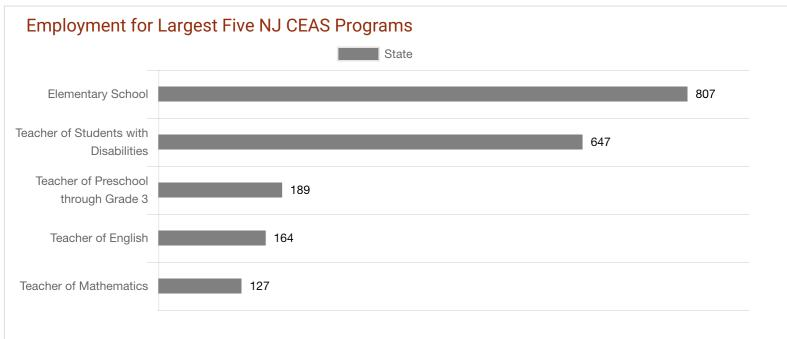
Both Graduate & Undergraduate
Certificate of Eligibility with Advanced Standing



Full Time Employment Outcomes

Data about program completers from this institution working in New Jersey public schools.









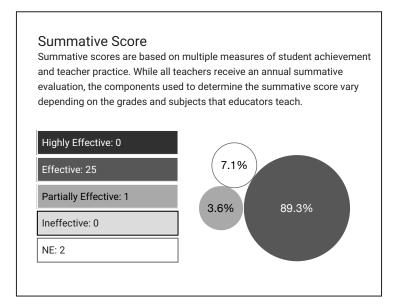
Both Graduate & Undergraduate
Certificate of Eligibility with Advanced Standing




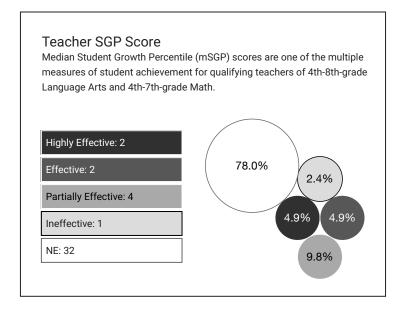
Evaluation Results

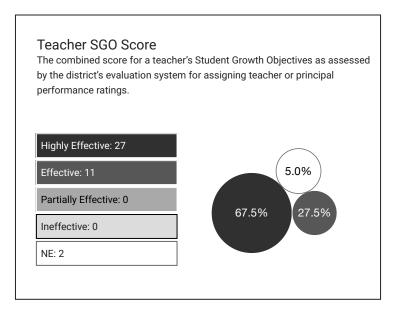
Evaluation data for certified program completers from the 2015-16 school year employed in the 2016-17 school year.

HIGHLY EFFECTIVE Score: 3.50-4.00 EFFECTIVE Score: 1.85-2.64 INEFFECTIVE Score: 1.00-1.84 (Not Evaluated)









Note: Teachers classified as "NE (Not Evaluated)" are not included in the charts but are included in Counts.



2018

Both Graduate & Undergraduate Certificate of Eligibility with Advanced Standing

Glossary:

| Term | Definition |
|--|---|
| Accreditation | Teacher preparation programs are accredited at least every 7 years. An institution that has a professional education unit and has completed successfully a review process by a national professional organization recognized by the Council on Higher Education Accreditation or approved by the Commissioner. The institution must meet State, professional, and institutional standards as determined by a review of its individual programs and overall capacity to prepare education professionals. |
| CEAS Educator Preparation Program | A program provided by an accredited higher education institution. This program primarily occurs prior to a candidate actively working under a provisional certificate. |
| Certificate of Eligibility with Advanced Standing (CEAS) | A certificate with lifetime validity issued to persons who have completed degree, academic study, applicable test requirements, and CEAS educator preparation programs for certification. The CEAS permits the applicant to seek and accept employment in positions requiring certification. |
| Data Collection and Reporting | The New Jersey Department of Education (NJDOE) collects and aggregates the data used for this report from multiple sources. Suppression rules have been applied for the assessment, compensation, and evaluation data included in this report to prevent the identification of individuals and the disclosure of their personal information. The NJDOE collects: • Certification data from EPPs and individuals through the Teacher Certification Information System (TCIS), which contains all information regarding the certification status of teachers who have applied for and/or hold a New Jersey certification. • Employment and Compensation data from school districts through the staff-level Standards Measurement and Resource for Teaching (NJSMART) data system. • Higher Education data from the Office of the Secretary of Higher Education's (OSHE) Student Unit Record (NJSURE) system. OSHE collects data from Institutions of Higher Education (IHE's), but not all IHEs are required to submit data to the NJSURE database. Non-submitting institutions have been noted in the report. • Program level data from EPPs through the teacher preparation program approval process. • School level category data is calculated using growth and proficiency data. This data includes student assessment data, graduation rates, and student growth over time. • Student level demographic data from school districts through the student student-level Standards Measurement and Resource for Teaching (NJSMART) data system. |
| edTPA | Educative Teacher Performance Assessment (edTPA) is the Commissioner-approved assessment measuring a candidate's ability to prepare a lesson, deliver instruction, and assess student learning. |
| Evaluation: Annual Summative Evaluation Rating | An annual evaluation rating that is based on appraisals of educator practice and student performance, and includes all measures captured in a teaching staff members evaluation rubric. The four summative performance categories are highly effective, effective, partially effective, and ineffective. |
| Evaluation: Student Growth Objective (SGO) | An academic goal that teachers and designated supervisors set for groups of students. |
| Evaluation: Student Growth Percentile (SGP) | A specific metric for measuring individual student progress on Statewide assessments by tracking how much a students test scores have changed relative to other students Statewide with similar scores in previous years. |
| Evaluation: Teacher Practice Score | Performance on a state-approved teacher practice instrument (e.g., Danielson, Marzano, et al.), which is used to gather evidence primarily through classroom observations. |
| Evaluation | A combination of scores (Student Growth Percentile (mSGP), teacher practice, and student growth objective) that provide a look into teacher effectiveness. |
| Expired Assessments | When the State Board of Education adopts a resolution to replace a required PRAXIS II test, the replaced test becomes expired. In cases where an individual earns a passing score on the previously required test. |



New Jersey Department of Education Educator Preparation Provider Performance Reports

Ramapo College of New Jersey

2018

Both Graduate & Undergraduate Certificate of Eligibility with Advanced Standing

Glossary:

| Term | Definition |
|----------------------|---|
| Financial Aid | TEACH Grant – The Teacher Education Assistance for College and Higher Education program provides grants to students who agree to teach for four years at an elementary, secondary, or educational service programs, made up of three primary programs that each take a different approach to improving lives and fostering civic engagement. Members commit their time to address critical community needs like increasing academic achievement, mentoring youth, fighting poverty, sustaining national parks, preparing for diseasters, and more. Federal Title IV Financial Aid – Title IV is a term that refers to federal financial aid funds. NJ Class Loans – The Higher Education Student Assistance Authority offers the NJ Class Family Loan for Higher Education to help students pay for college costs not already covered by other sources. Federal PELL Grant – The federal Pell Grant Program provides need-based grants to low-income undergraduate and certain post baccalaureate students to promote access to post secondary education. Federal Perkins – A Federal Perkins Loan is a low-interest loan for both undergraduate and graduate students in need that helps students finance the costs of postsecondary education. Federal Perkins – A Federal Perkins Loan is a low-interest loan for both undergraduate and graduate students in need that helps students finance the costs of postsecondary education. Federal Direct – Formerly known as Stafford Loans, the William D. Ford Federal Direct Subsidized and Unsubsidized Loans are available to help pay for educational expenses. NJ Tuition Aid Grant (TAG) – This is a need-based grant awarded to NJ residents. The award amount varies depending on financial need, cost of attendance, and available funding. NJ Educational Opportunity Fund – The Educational Opportunity Fund provides financial assistance and support services to students from educationally and economically disadvantaged backgrounds who attend institutions of higher education in the State of NJ. Federal Work-Study – Federal Work-Study provide |
| Partnership | A formal or informal agreement with a school or district in New Jersey in which candidates may complete program requirements. |
| Praxis II | Subject-specific assessments that measure a teaching candidate's content knowledge for the endorsement(s) sought. |
| Program Completer | Individuals who have successfully completed an approved teacher preparation program to earn certification in New Jersey. |
| Program Provider | The hosting organization for an educator preparation program. |