Running Head: MAKING FINANCE PERSONAL	Nickson 1	
Ramapo College of New Jersey		
Making Finance Personal: An Analysis of the Current Status of Personal Financial Literacy Among Students		

Kristine Nickson
Faculty Sponsor: Professor Karen Wallace
Faculty Readers: Professor Kathryn Yeaton
Professor Raymond Rigoli

Table of Contents

1. ABSTRACT	3
2. INTRODUCTION	4
Background	4
The Issue	6
3. METHODOLOGY	8
Introduction	8
Population	8
Data Collection	9
Limitations	9
4. PRESENTATION OF DATA	11
Data	11
5. FINDINGS AND CONCLUSIONS	15
Introduction	15
The Results	15
Recommendations	17
6. REFERENCES	19
7. APPENDIX A: Personal Financial Literacy Survey	20
8. APPENDIX B: Survey Results	23
9. APPENDIX C: Map of Personal Financial Education Across the U.S	31

ABSTRACT

If the goal of education is to prepare students for life after graduation, then most schools in our country are not meeting that standard. One major flaw is that most students graduate with next to no knowledge on managing their personal finances. The personal and national costs of being financially ignorant are immense. In an age of unprecedented student debt, it is imperative that students graduate equipped with the ability to save, invest, and spend money wisely. In this analysis, the state of financial literacy education was examined and a survey evaluating personal financial literacy among students was administered and analyzed. The results of this study conclude that more focus must be placed on personal financial literacy in the American school system in order to prepare students for a financially successful future.

INTRODUCTION

Background

The ability to plan, save, and invest is a necessary skill in pursuing and achieving the American dream. In order to support and strengthen the U.S. economy, citizens need to be capable of understanding financial information and making informed financial decisions. It is vital that these skills are developed at a young age in order to create a strong foundation on which one can learn to continually improve their financial status in the present and the future. Those who have a firm grasp of how to manage their money are more likely to succeed and excel in the financial marketplace. Thus, financial literacy is crucial in ensuring the success of the U.S. economy.

According to Peggy G. Carr, the Acting Commissioner of the National Center for Education Statistics, financial literacy is defined as "the demonstrated knowledge and understanding of financial concepts and risk and the behaviors and attitudes that allow a person to make effective financial decisions." It is imperative that young professionals possess this knowledge as they begin their careers. The Council for Economic Education states that through effective personal finance education students gain a better understanding of the U.S. and the world economy, a greater propensity to save for retirement, a reduced amount of personal debt, an increased likelihood of emergency savings, and a less likelihood of using high-cost methods of borrowing. According to Daniel Schulman, the president and CEO of PayPal,

Economic and financial literacy is a foundational element to achieving financial health and needs to be included in early education programs. We have seen firsthand that improving the financial health of individuals has powerful ripple effects across families, communities, companies, and economies. And that process starts in the classroom.

As Schulman states, improving personal financial literacy catalyzes positive economic health on a large scale. By instilling students with the foundation of knowledge they need to be financially literate at a young age, young professionals will be better equipped to contribute to their communities and invest in their futures.

There are numerous organizations that were established to ensure that every American is financially literate. The Financial Literacy and Education Commission, a Congressionally chartered body made up of more than 20 Federal entities that are coordinating and collaborating to strengthen financial capability and increase access to financial services for all Americans, held a public meeting on Thursday, December 14, 2017. According to the meeting minutes, Treasurer Jovita Carranza outlined the work over the nest six months, which includes "recommending populations of focus, review existing financial education activities for effectiveness and quality, and recommending improvements in FLEC procedures." This is positive progress towards more effective personal finance education. Additionally, the minutes stated, "both the U.S. Department of Education and the OECD presented data which showed that more than one-fifth of the U.S. 15 year-olds do not have the basic level of financial skills and knowledge they need as measured by [the 2015 Programme for International Student Assessment (PISA)]." This is a concerning statistic.

There are six national K-12 standards for financial literacy provided by the Council for Economic Education: earning income, buying goods and services, using credit, saving, financial investing, and protecting and insuring. These standards include benchmarks outlining what students should know and understand at various grade levels, as well as how the student might demonstrate this understanding. These benchmarks can be used as a basis for the creation of a curriculum of personal finance courses. The state of New Jersey is one of only 7 states that requires testing of personal finance concepts and is one of only 17 states that requires a course in personal finance for high school graduation. New Jersey has personal financial literacy standards

as part of their 21st Century Life and Careers framework. According to the New Jersey State
Administrative Code (N.J. A. C. 6A:8), every high school student is required to take at least 2.5
credits in "financial, economic, business, and entrepreneurial literacy," effective with the 20102011 grade nine class. This 2.5 credit requirement addresses two key areas: personal finance and
economics, and guidance for the course work that satisfies this requirement is outlined in
Standard 9.2, Personal Financial Literacy. This requirement can be met by completing a
standalone, half-year course or by completing one or more elective courses that integrate the
content and skills required. There are 7 strands of New Jersey's personal financial literacy
requirements: income and careers; money management; credit and debt management; planning,
saving, and investing; becoming a critical consumer; civic financial responsibility; and insuring
and protecting. These 7 strands align near perfectly with the 6 national standards established by
the Council for Economic Education.

The Issue

Every two years, the Council for Economic Education (CEE) conducts a *Survey of the States*, a comprehensive survey that assesses the state of economic and financial education across the nation. The CEE is a leading nonprofit organization that focuses on K-12 economic and financial education in the U.S. This survey serves as a method of monitoring the progression of economic and financial education since the survey's conception in 1998. While there has been improvement since 1998, the pace of progress has slowed recently. Between the 2016 and 2018 survey, not a single state has added personal finance to their K-12 standards. As of 2018, only 17 states require students to take a personal finance course in order to graduate. A graph and map of the nation showing the degree to which each state has K-12 personal finance course availability is provided in the appendix. This map and graph provides data visualization of the state of

personal finance education in 2018 as well as a historical comparison of personal finance education since 1998. The results of the 2018 survey have shown no growth in personal finance education, a concerning fact. Rhetoric is not meeting action. Real legislative change is not being made in spite of the call from policy makers and the public. Action needs to be taken in response to the request for more personal financial education. Only 7 states currently have standardized testing of personal finance concepts. Often educators will not focus on curriculum that is not tested on. Thus, it is necessary to implement standardized testing on personal finance concepts across the nation.

METHODOLOGY

Introduction

In order to determine how much personal financial knowledge students had acquired and retained through their education culminating in an undergraduate bachelor's degree, a survey was designed and distributed to students. The personal financial literacy survey was issued to students in the class of 2018 at Ramapo College of New Jersey. The survey was designed to include questions that measured students' knowledge of each of New Jersey' standards of personal financial literacy outlined in the P-12 21st Century Life & Careers Standards. The results from this survey were analyzed in order to come to a potentially valuable conclusion regarding in which areas of personal financial literacy students were proficient or lacking knowledge. These conclusions could lead educators to reconsider current methods of teaching students about personal finance. The contents and results of the survey are located in the appendix.

Population

The participants of this study were students in the class of 2018 at Ramapo College of New Jersey. In order to survey a diverse population of young professionals, the survey was distributed to students from all areas of the college: the Anisfield School of Business (ASB), Contemporary Arts (CA), the Salameno School of Humanities and Global Studies (SSHGS), Social Science and Human Services (SSHS), and Theoretical and Applied Science (TAS). The survey was distributed to 62 students. This population is the first class of students in New Jersey to have graduated following the implementation of a required personal financial literacy course for high school graduates. These students are now graduating in 2018 and will join the workforce

as young professionals. This survey will gauge the personal financial knowledge of students and their preparation for their financial future.

Data Collection

The method of data collection used in this study was a brief survey of 14 questions.

These questions were designed to gather demographic information and assess students' knowledge and retention of personal financial content that had been taught through their education. The questions in the survey each assessed knowledge of a benchmark of the New Jersey standards of personal financial education. The method used to collect data from the survey was the website www.qualtrics.com. This application offers easy and powerful survey creation with real-time reporting and analysis. Qualtrics' survey software has the capability to export its reports and provides sophisticated data visualization. The survey was available online via computer, tablet, or other mobile devices. There was no time limit for the survey. The survey was made available to students through a link in a Facebook post in the Ramapo College Class of 2018 group. Additionally, an email was sent out to the seniors in the Honors Program requesting their completion of the survey.

Limitations

In retrospect, there are several limitations to the scope of this survey. This assessment of students' personal financial literacy was within the narrow scope of the Ramapo College Class of 2018. This population is among the few to have been educated in a state in which there is a high school graduation requirement of a personal finance course. There are many states that do not have this requirement to graduate. A survey distributed to another state with less personal financial education in its required curriculum may have had significantly different results.

Additionally, an older population would not have graduated before the implementation of this

graduation requirement in 2014, while a younger population may have experienced a more fine-tuned personal finance course. Thus, the specificity of the population of recipients of the survey may have limited the scope of its results. The results of this survey may not necessarily reflect the level of personal financial literacy of students across the nation. In order to obtain a more diverse population, an extensive survey would have had to be distributed to a range of students in each state in the U.S.

Another limitation to the study was that there was not a more even number of participants from the various divisions of the school. There were significantly more respondents to the survey from TAS, ASB, and SSHGS than from SSHS and CA. A more even distribution of participants from each of the five divisions of Ramapo would have ensured that the results of the survey are taken from the most diverse population possible within the Ramapo College Class of 2018.

Additionally, the survey was limited due to the fact that the respondents of the survey are a small percentage of the entire Ramapo College class of 2018. It was difficult to administer the survey to a large number of students due to students' lack of interest in taking surveys. This limited the scope of the survey.

The brevity of the survey potentially limited the scope of the study. Due to the fact that students are more likely to complete short surveys, the survey was designed to be brief enough to be taken conveniently while long enough to assess each of the six personal financial education standards set by the Council for Economic Education. If the survey had been longer, there would have been more questions assessing each concept, and thus a more accurate average.

PRESENTATION OF DATA

Data

A copy of the survey and the data visualization of the results are located in the appendix. These graphs visualize the percentage of responses for each question and have been exported from the Qualtrics survey software. The following section of this study presents the data from the survey results, which will then be further interpreted in the findings and conclusion of this study.

O1 – What school at Ramapo are you a part of?

The majority of respondents to the survey were students from TAS, ASB, and SSHGS, while there were few from SSHS and CA. 30.65% were from TAS, 29.03% were from ASB, 20.97% were from SSHGS, 12.90% were from CA, and 6.45% were from SSHS.

Q2 – How much information do you recall from your high school personal finance course?

50% of respondents recall a little, 27.42% recall none at all, 12.90% recall a moderate amount,
6.45% recall a lot, and 3.23% recall a great deal. This distribution of responses shows that
students lack confidence in their ability to recall K-12 personal finance education.

Q3 - Juan is considering job offers from four companies, each of which will pay him \$50,000 a year. If Juan is most interested in his career advancement, at which company would he most likely chose to work?

The correct response to this question was answer D. 79.03% of the respondents chose the correct response. This question assessed students' comprehension of the concept of earning income.

Q4 - Most of the payments to Social Security recipients come from which source?

The correct response to this question was answer A. 59.68% of the respondents chose the correct response. This question assessed students' comprehension of the concept of earning income.

Q5 - Alex is thinking of buying a five-year-old car from Owen. Owen advertised the car as like new. Which of the following would give Alex the most reliable source of information on how dependable the car might be?

The correct response to this question was answer C. 88.71% of the respondents chose the correct response. This question assessed students' comprehension of the concept of buying goods and services.

Q6 - A car is priced at \$25,000 at two dealerships. Each car has a warranty. One dealership offers a longer warranty on its cars. What will be the likely effect of the longer warranty?

The correct response to this question was answer C. 53.23% of the respondents chose the correct response. This question assessed students' comprehension of the concept of buying goods and services.

Q7 - Noah has \$15,000 in his savings account at the major bank in his city. Which of the following best explains why Noah feels his money is safe?

The correct response to this question was answer B. 85.48% of respondents chose the correct response. This question assessed students' comprehension of the concept of saving.

Q8 - Which of the following is an advantage of a 401(k) retirement plan over a private savings plan that a worker establishes for retirement?

The correct response to this question was answer A. 50% of respondents chose the correct response. This question assessed students' comprehension of the concept of saving.

Q9 - Which of the following will most directly affect a credit score?

The correct response to this question was answer D. 91.94% of respondents chose the correct response. This question assessed students' comprehension of the concept of using credit.

Q10 - Consumers have rights regarding their credit reports that include

The correct response to this question was answer D. 70.97% of respondents chose the correct response. This question assessed students' comprehension of the concept of using credit.

Q11 - Which of the following statements about taxes on financial investments is correct?

The correct response to this question was answer C. 54.84% of respondents chose the correct response. This question assessed students' comprehension of the concept of financial investing.

Q12 - One way the government helps promote well-functioning financial markets is to ensure investors have

The correct response to this question was answer C. 48.39% of respondents chose the correct response. This question assessed students' comprehension of the concept of financial investing.

Q13 - Paul paid for auto insurance every year but never had an accident or filed a claim. Did he get anything of value for the money he paid?

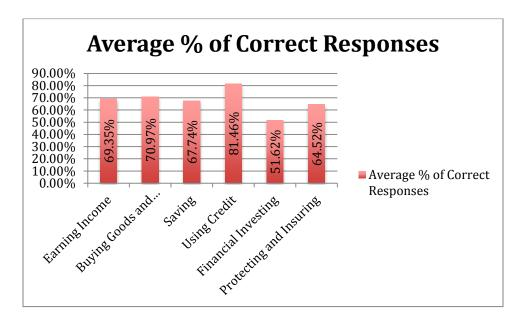
The correct response to this question was answer C. 46.77% of respondents chose the correct response. This question assessed students' comprehension of the concept of protecting and insuring.

Q14 - Lucas got a loan from ABC Credit Union to buy a car. Which of these is true about Lucas's decision to buy auto insurance?

The correct response to this question as answer A. 82.26% of respondents chose the correct response. This question assessed students' comprehension of the concept of protecting and insuring.

The following charts shows the percentage of correct responses to questions assessing each of the six standards of personal financial education set by the Council for Economic Education. Each standard was assessed through two of the survey's questions. The percentage of correct responses from these questions were then averaged in order to determine how well

students retained information they were taught in K-12 personal finance course in the state of New Jersey, which are parallel to the national standards.



The average percent of correct responses for questions assessing students' comprehension of the concept of earning income was 69.35%, buying goods and services was 70.97%, saving was 67.74%, using credit was 81.46%, financial investing was 51.62%, and protecting and insuring was 64.52%.

FINDINGS AND CONCLUSIONS

Introduction

Through the analysis of the data collected by this survey, conclusions can be drawn that may be used to edit and improve the financial education of students. By assessing whether students had sufficient personal financial knowledge, and in which areas students struggled and exceled, it can be determined which areas educators should focus on teaching students in order to strengthen their knowledge of personal finance. If the results of the survey indicated the majority of students received a perfect score, it could be concluded that the current personal financial education is effective. However, if the results of the survey indicated the majority of students received a low score, it could be concluded that the current personal financial education is not effective.

The Results

Given the state's requirement of the completion of a personal finance course for K-12 graduation, it is expected that students' responses to a survey of personal financial literacy should reflect a strong knowledge of personal finance concepts. However, the average percentages of correct responses to the survey assessing students' comprehension of personal finance concepts indicated that curriculum is not fully preparing students for their financial futures. The average percent of correct responses to the survey was 67.61%. While it is unrealistic to expect every survey respondent to receive a perfect score, it is reasonable to expect the respondents of this survey to have responded correctly to at least 75% of the survey, given their completion of personal financial literacy curriculum mandated by the state.

The personal finance concept with the lowest percent of correct responses, 51.62% was financial investing. While financial investing can help individuals to increase their income and

wealth in the future, there are many individuals who do not choose to invest their money, due to a lack of understanding concepts of rates of return and wariness of investment rick. Due to many individuals' perception that financial investing is not relevant to them, it is understandable that respondents to this survey did not display a strong retention of this concept. Students comprehension of the concept of financial investing should be improved in order to better equip students to make wise financial investments to increase their financial wealth.

Survey questions regarding protecting and insuring financial assets had the second lowest percent of correct responses, 64.52%. This personal finance concept is critical in ensuring that individuals protect themselves from the financial risk of lost income, assets, health, or identity. Students often are not encumbered with the financial burden of insurance, leading them to lack motivation to learn and retain information regarding protecting and insuring. Therefore, it is understandable that respondents to this survey did not display a strong retention of this concept. In order to prepare students for protecting and insuring their assets, the future relevancy of this concept should be emphasized to students to improve knowledge retention.

According to the results of this survey, 67.74% of respondents responded correctly to questions assessing students' comprehension of the concept of saving. It is critical that students understand the importance of saving in order to ensure they have sufficient emergency savings and are financially stable enough to retire in their future. Students should retain information about the impact of time, interest rates, and inflation on the value of savings. Saving money mitigates financial risk in the future, thus making it important to individuals' financial stabilities. There should be a strong emphasis on the concept of saving in personal financial literacy education in order to ensure that students have the knowledge to save for their future.

The personal finance concept with the second highest percent of correct responses, 69.35%, was earning income. The respondents of this survey demonstrated a reasonable comprehension of this concept, which includes the value of wages and salaries, as well as other sources of income. Survey responses reflected students' understanding of undertaking activities that increase income and job opportunities. This concept of personal financial literacy is often at the forefront of students' minds, as they continue their education in order to create job opportunities for themselves and make an income to support their financial future.

Survey questions assessing students' comprehension of the concept of using credit had the highest percent of correct responses, 70.97%. Students demonstrated an understanding of the evaluation of credit history and expected ability to pay in the future. One potential reason that students demonstrated a strong understanding of this concept is due to the fact that many members of the Ramapo College class of 2018 have credit cards that they have been using for several years. Thus, they have experience using credit and have been educated by their bank regarding the responsibilities that using credit entails. The financial crisis led to a surge in bank-sponsored programs providing financial knowledge. This education from banks may have supplemented the education students received in a personal financial literacy course.

Recommendations

To strengthen personal finance education, America must take action. There are still many states that do not require students to complete a personal financial literacy course, leading many students to lack a firm understanding of concepts that are critical to supporting a stable, healthy financial future. The Council for Economic Education (CEE) recommends that individuals request a course in their school or district, call for more teacher training, and promote standards and course requirements at a state level. More information on how to enact these changes can be

found by contacting local CEE affiliates at www.councilforeconed.org/resources/local-affiliates. A standardized test of personal financial literacy should be implemented in K-12 education across the nation in order to reliably measure students' comprehension of personal finance concepts. Implementing standardized testing encourages the inclusion of personal financial literacy in K-12 curriculum.

In order to determine the effectiveness of current personal financial literacy courses, a similar survey of students' understanding of personal finance concepts should be distributed to college students across the nation in the same graduating class. A comparison of average scores could indicate whether states with more personal financial literacy course and testing requirements have higher scores. This would indicate that a personal financial literacy education is effective and could lead to a stronger call for action regarding legislative change to support personal financial literacy education. Thus, additional action must be taken in order to prepare students for their financial future.

REFERENCES

- "Advocacy Tool Kit: Help CEE Spread the Word on Economic Education." *Council for Economic Education*, councilforeconed.org/policy-and-advocacy/toolkit/.
- American School Counselor Association, A. S. (2004). ASCA National Standards for Students (Competencies and Indicators). Alexandria, VA.
- Council for Economic Education (CEE). (2013). National Standards in Financial Literacy. New York: Council for Economic Education.
- Council for Economic Education. (2018). *Survey of the States*. Retrieved February 10, 2018, https://www.councilforeconed.org/wp-content/uploads/2018/02/2018-SOS-Layout-18.pdf
- New Jersey State Department of Education. (2009). *New Jersey core curriculum content standards*. Trenton, NJ: Author.
- New Jersey Student Learning Standards: 21st Century Life and Careers, www.state.nj.us/education/aps/cccs/career/.
- "U.S. Department of the Treasury." *Financial Literacy and Education Commission*, www.treasury.gov/resource-center/financial-education/Pages/commission-index.aspx.
- Walstad, W. B., & Rebeck, K. (2016). *Test of Financial Literacy: Examiner's Manual*. New York: Council for Economic Education

www.state.nj.us/education/cccs/2014/career/91.pdf

Running Head: MAKING FINANCE PERSONAL

Nickson 20

APPENDIX A

Personal Financial Literacy Survey

- 1. What school at Ramapo are you a part of?
 - 1. Anisfield School of Business
 - 2. Contemporary Arts
 - 3. Salameno School of Humanities and Global Studies
 - 4. Social Science and Human Services
 - 5. Theoretical and Applied Science
- 2. How much do you feel that you recall information from your high school personal finance course?
 - 1. A great deal
 - 2. A lot
 - 3. A moderate amount
 - 4. A little
 - 5. None at all
- 3. Juan is considering job offers from four companies, each of which will pay him \$50,000 a year. If Juan is most interested in his career advancement, at which company would he most likely chose to work?
 - 1. Company A that offers him health benefits
 - 2. Company B that provides him with a company car to drive
 - 3. Company C that gives him flexible work hours and holidays
 - 4. Company D that enrolls him in an executive training program
- 4. Most of the payments to Social Security recipients come from which source?
 - 1. taxes paid by people currently working and their employers
 - 2. taxes paid by recipients and their employers when they were working
 - 3. individual retirement accounts funded by current workers and their employers
 - 4. individual retirement accounts funded by recipients and their employers when they were working
- 5. Alex is thinking of buying a five-year-old car from Owen. Owen advertised the car as like new. Which of the following would give Alex the most reliable source of information on how dependable the car might be?
 - 1. the current owner of the car
 - 2. a friend who is a taxi cab driver
 - 3. an auto mechanic Alex has used in the past
 - 4. a sales person where the car was originally purchased
- 6. A car is priced at \$25,000 at two dealerships. Each car has a warranty. One dealership offers a longer warranty on its cars. What will be the likely effect of the longer warranty?
 - 1. lowers the lifespan of the car
 - 2. makes leasing the car a better option
 - 3. lowers the long-term cost of owning the car
 - 4. increases the licensing and registration fees of owning the car
- 7. Noah has \$15,000 in his savings account at the major bank in his city. Which of the following best explains why Noah feels his money is safe?
 - 1. The bank pays interest on his savings account.
 - 2. Noah's savings account at the bank is FDIC-insured
 - 3. The bank offers investment services in addition to savings accounts.
 - 4. Noah has both a checking account and a savings account at the bank.

- 8. Which of the following is an advantage of a 401(k) retirement plan over a private savings plan that a worker establishes for retirement?
 - 1. Employers may contribute to a 401(k) plan
 - 2. An unlimited amount can be contributed to a 401(k) plan.
 - 3. The money withdrawn from a 401(k) plan at retirement is not taxed.
 - 4. The government guarantees a minimum rate of return on a 401(k) plan.
- 9. Which of the following will most directly affect a credit score?
 - 1. age
 - 2. value of assets
 - 3. annual income
 - 4. payment history
- 10. Consumers have rights regarding their credit reports that include
 - 1. receiving a free copy of their credit report every month.
 - 2. adding relevant personal information to their credit reports.
 - 3. removing any negative information companies put on their credit reports.
 - 4. disputing incorrect information placed on their credit reports by companies.
- 11. Which of the following statements about taxes on financial investments is correct?
 - 1. Investors pay no taxes on capital gains from stock investments.
 - 2. Investors pay no taxes on interest earned from bond investments.
 - 3. Tax rates on financial investments will vary by the type of investment.
 - 4. Tax rates are higher for high-risk investments than they are for low-risk investments.
- 12. One way the government helps promote well-functioning financial markets is to ensure investors have
 - 1. a mix of stocks and bonds in their portfolios.
 - 2. a guaranteed rate of return on their investments.
 - 3. accurate information about a company's profits.
 - 4. recommendations for the most highly-rated stocks and bonds
- 13. Paul paid for auto insurance every year but never had an accident or filed a claim. Did he get anything of value for the money he paid?
 - A. No, because the insurance company never had to pay a claim.
 - B. No, because he protected himself and his car by being a careful driver.
 - C. Yes, because the insurance company was paid to assume his accident risk.
 - D. Yes, because the insurance company paid his interest on the premiums he paid.
- 14. Lucas got a loan from ABC Credit Union to buy a car. Which of these is true about Lucas's decision to buy auto insurance?
 - 1. Both the state and the lender can require him to buy auto insurance.
 - 2. Whether he has to buy auto insurance depends on the price he paid for the vehicle.
 - 3. If he doesn't have an accident in the first six months, he doesn't have to buy insurance.
 - 4. If he gets a loan from the car dealer instead of a credit union, the dealer will insure the car.

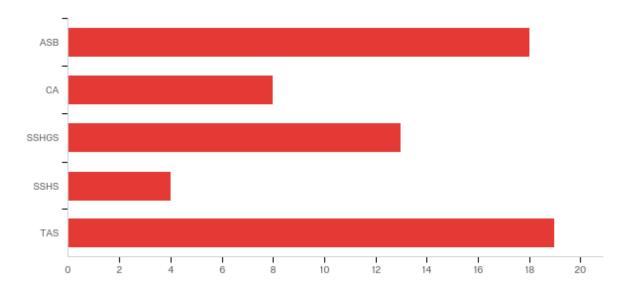
Running Head: MAKING FINANCE PERSONAL

Nickson 23

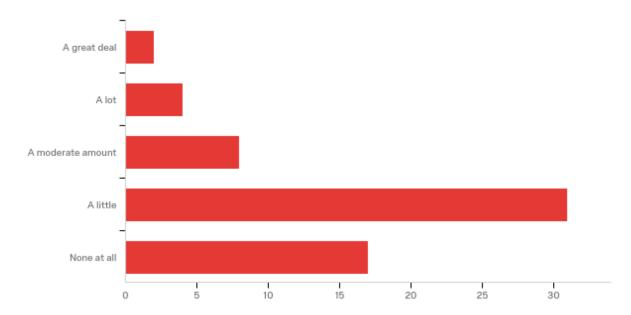
APPENDIX B

Personal Financial Literacy Survey Results

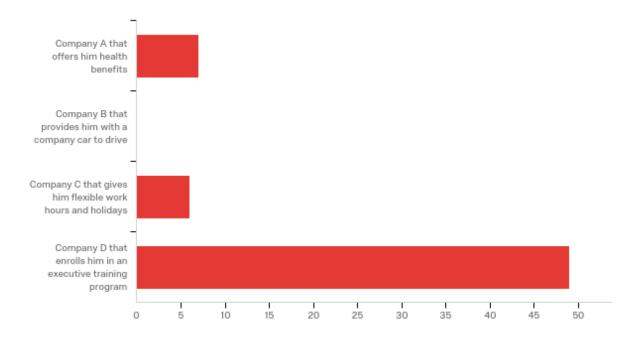
Q1 – What school at Ramapo are you a part of?



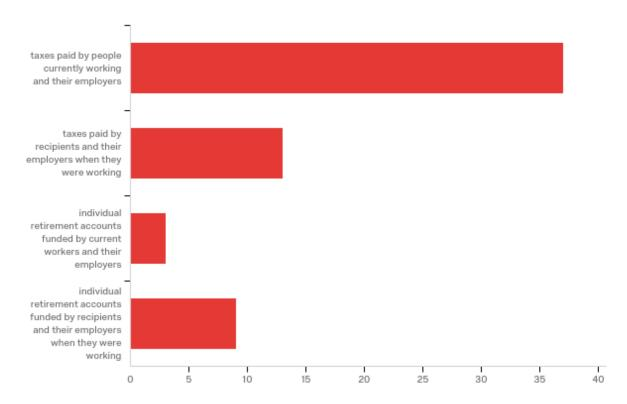
Q2 – How much information do you recall from your high school personal finance course?



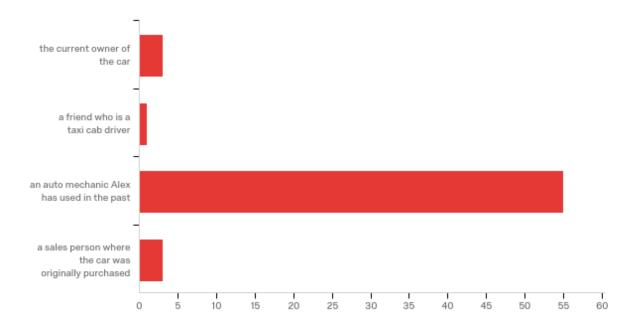
Q3 - Juan is considering job offers from four companies, each of which will pay him \$50,000 a year. If Juan is most interested in his career advancement, at which company would he most likely chose to work?



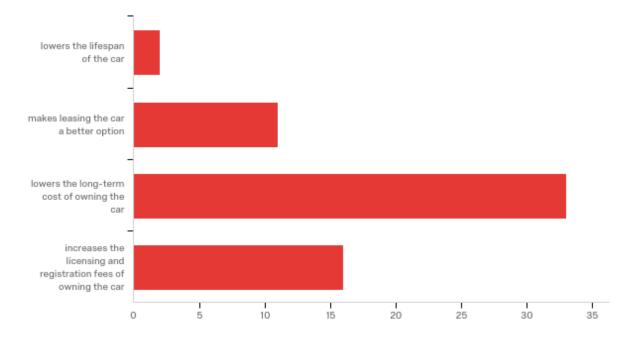
Q4 - Most of the payments to Social Security recipients come from which source?



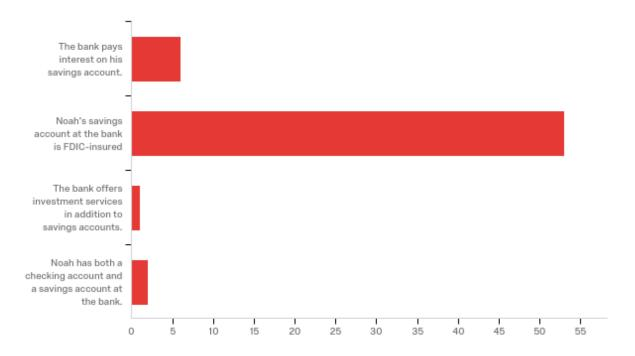
Q5 - Alex is thinking of buying a five-year-old car from Owen. Owen advertised the car as like new. Which of the following would give Alex the most reliable source of information on how dependable the car might be?



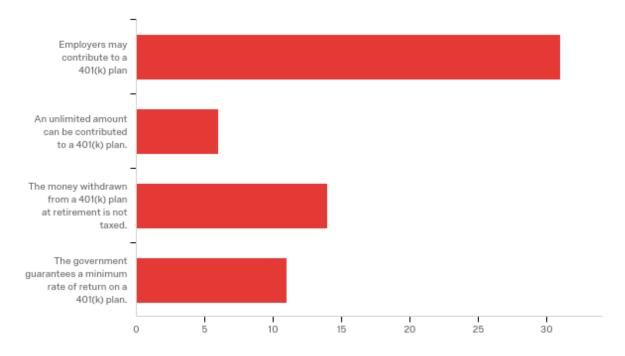
Q6 - A car is priced at \$25,000 at two dealerships. Each car has a warranty. One dealership offers a longer warranty on its cars. What will be the likely effect of the longer warranty?



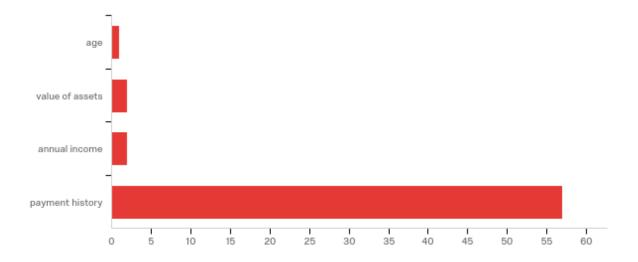
Q7 - Noah has \$15,000 in his savings account at the major bank in his city. Which of the following best explains why Noah feels his money is safe?



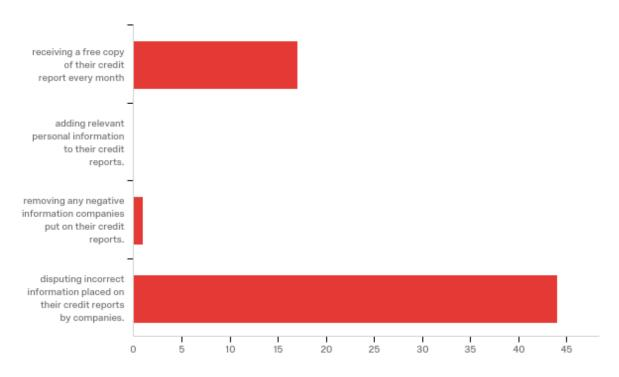
Q8 - Which of the following is an advantage of a 401(k) retirement plan over a private savings plan that a worker establishes for retirement?



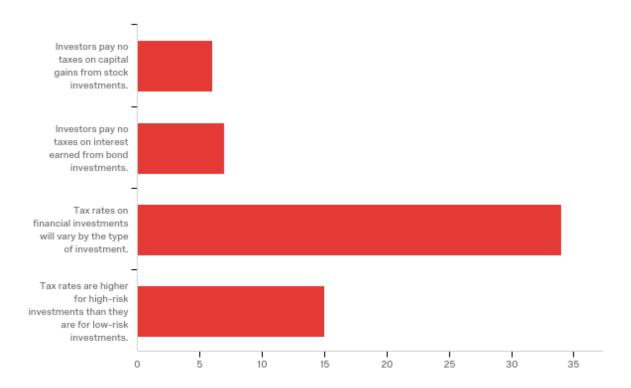
Q9 - Which of the following will most directly affect a credit score?



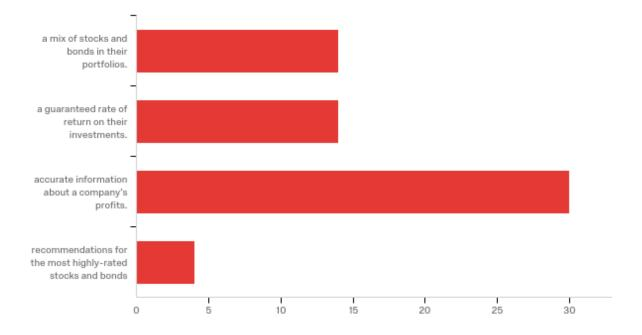
Q10 - Consumers have rights regarding their credit reports that include



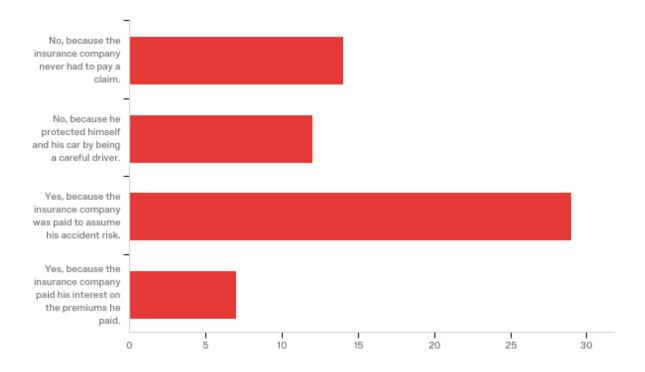
Q11 - Which of the following statements about taxes on financial investments is correct?



Q12 - One way the government helps promote well-functioning financial markets is to ensure investors have



Q13 - Paul paid for auto insurance every year but never had an accident or filed a claim. Did he get anything of value for the money he paid?



Running Head: MAKING FINANCE PERSONAL

Nickson 31

APPENDIX C

Map of Personal Financial Education Across the U.S

