RC NU



Financial Responsibility Agreements (FRA)

Used in Action Item Processing





What is an FRA?

The FRA is a mandatory agreement that informs students of their financial responsibilities associated with enrolling for classes at Ramapo College, and explains the potential consequences that may result if they do not meet those obligations.

All Ramapo students are required to complete an FRA twice a year, and students are prevented from registering without completing the agreement.



Log in to Web Self-Service

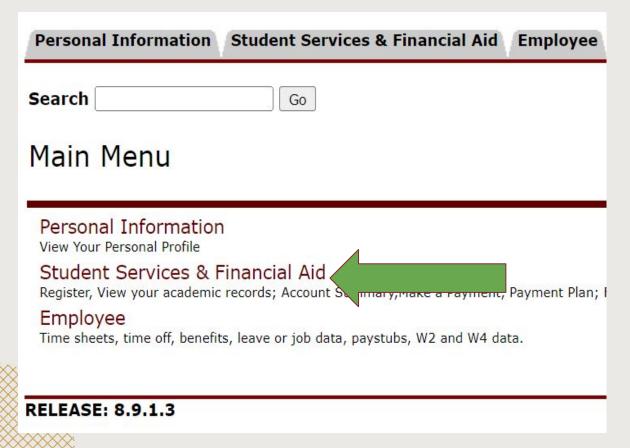
- → Go to web.ramapo.edu
- → Click on Web Self-Service
- → Click Enter Secure Area
- → Sign in with your username and password

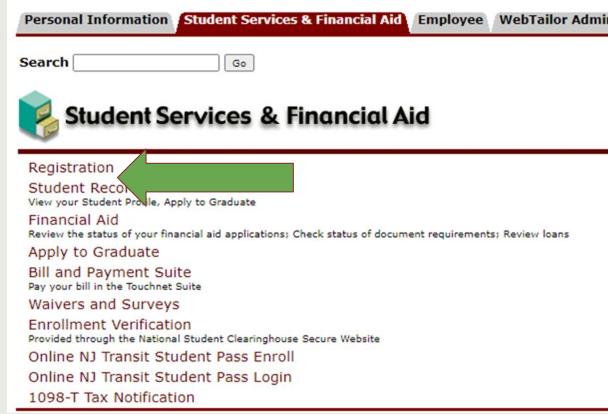




Access Registration

- → Click on Student Services & Financial Aid
- → Click on Registration





Access Register for Classes



→ Click on Register for Classes

What would you like to do?



Prepare for Registration

View registration status, update student term data, and complete pre-registration requirements.



Browse Classes

Looking for classes? In this section you can browse classes you find interesting.



View Registration Information

Register for Classes

View your past schedules and your ungraded classes.

Search and register for your classes. You can also view and manage your schedule.



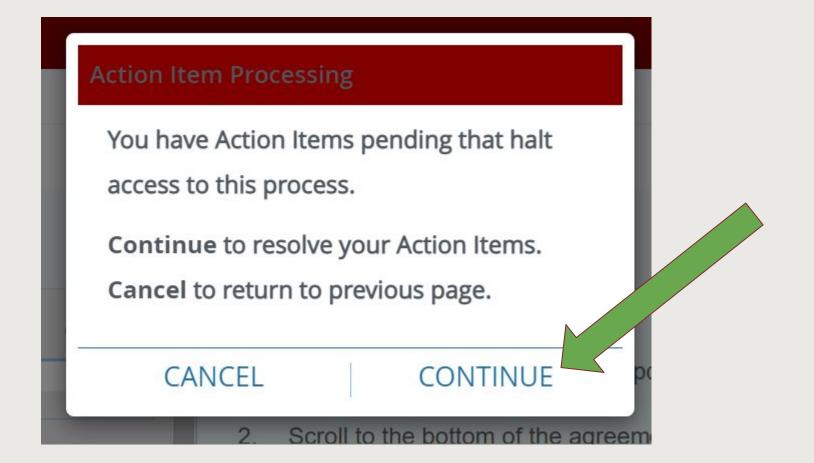
Browse Course Catalog

Look up basic course information like subject, course and description.



Action Item Processing

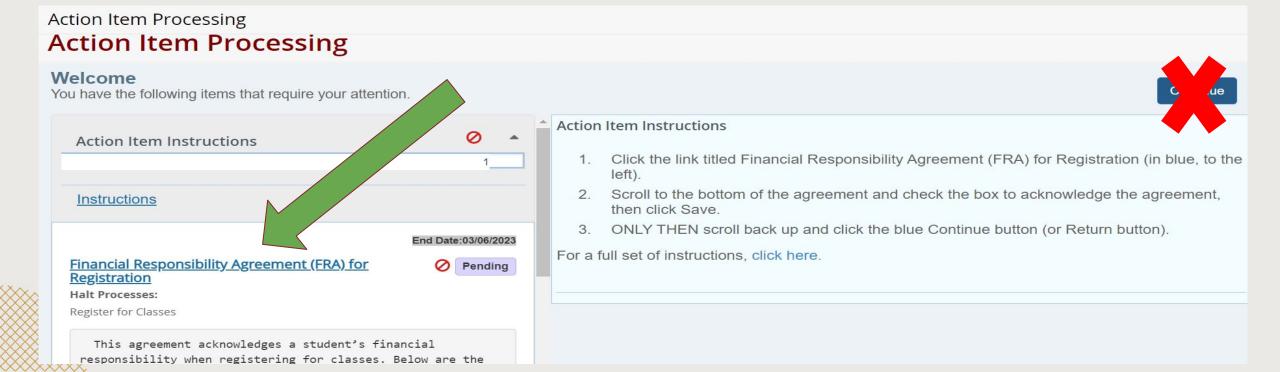
→ Click Continue in the pop-up message





Financial Responsibility Agreement for Registration

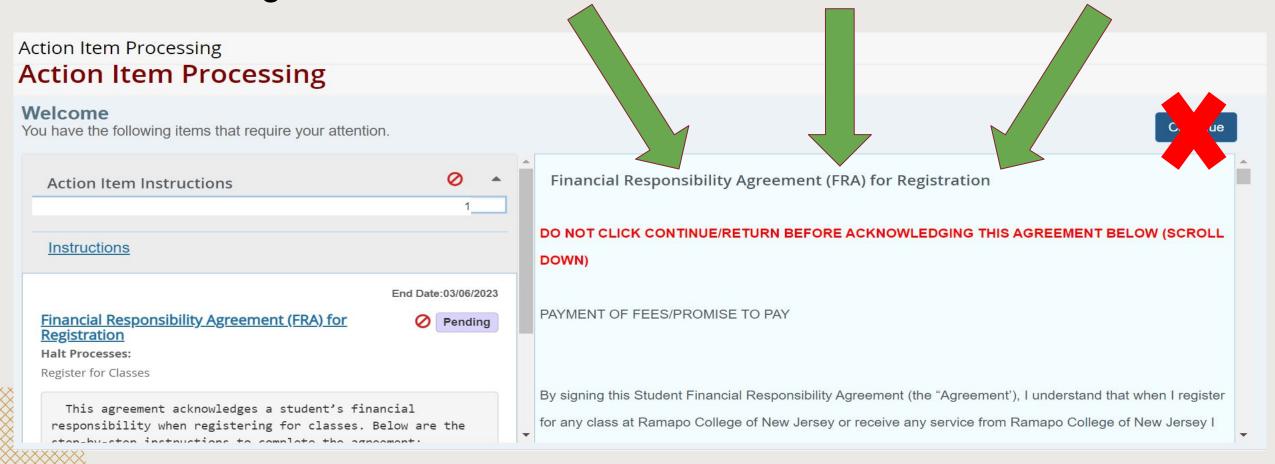
- → Click the link on the left side of the page titled Financial Responsibility Agreement (FRA) for Registration
- → DO NOT Click CONTINUE at this time





Review the Agreement

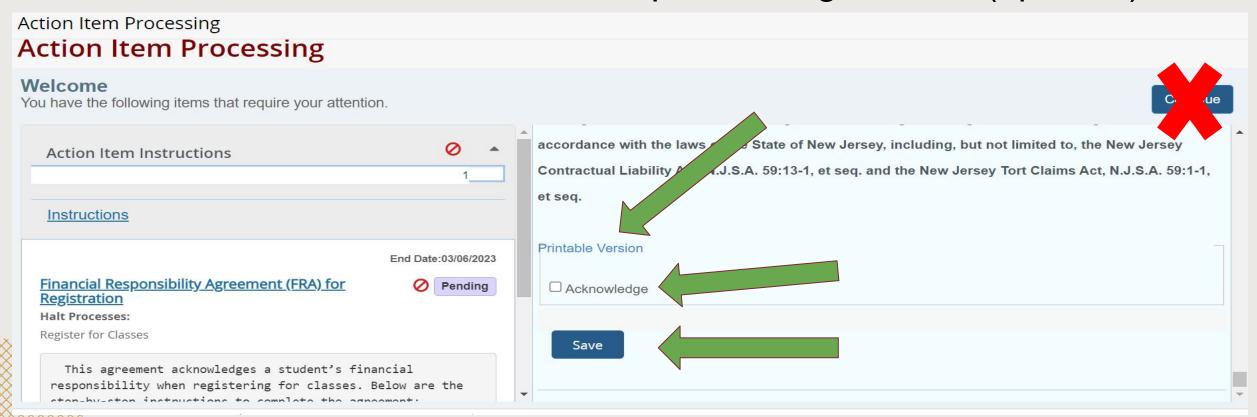
→ The agreement will be on the right, review it in its entirety by scrolling down





Acknowledgement

- → Check the Acknowledge box to signify you have read and acknowledged the terms of the agreement. Click Save
- → Click Printable Version to view/print the agreement (optional)





Continue to Registration

→ The action item will show as Completed and you can click Continue to begin registration. You are done!

